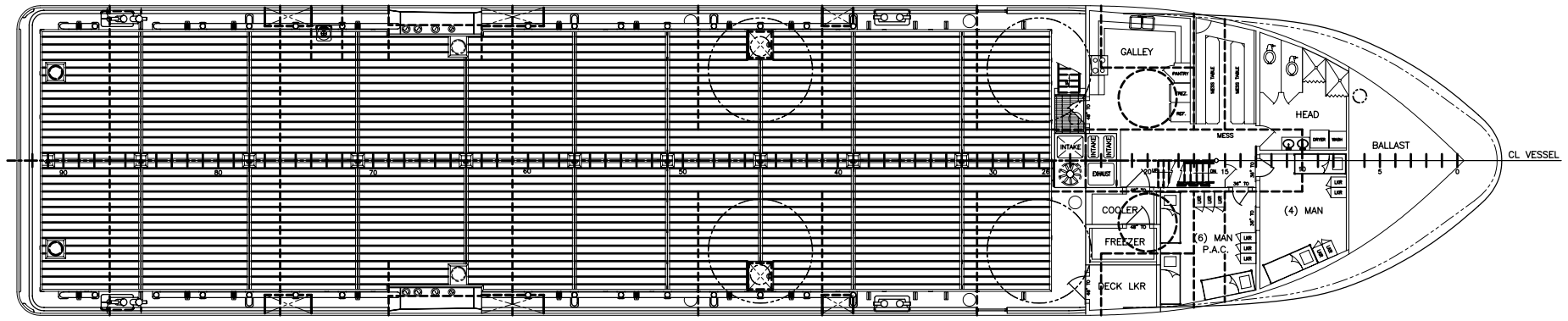

MAIN DECK ARRANGEMENT

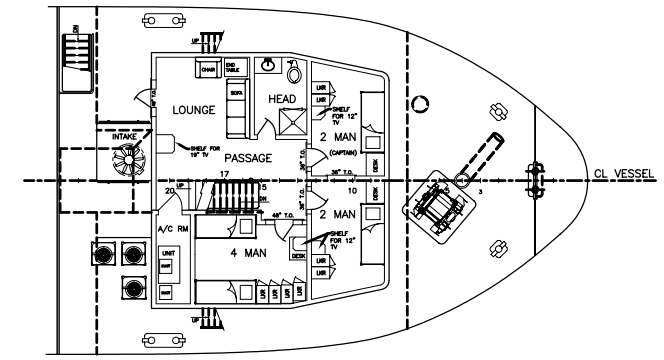

FOCSLE DECK

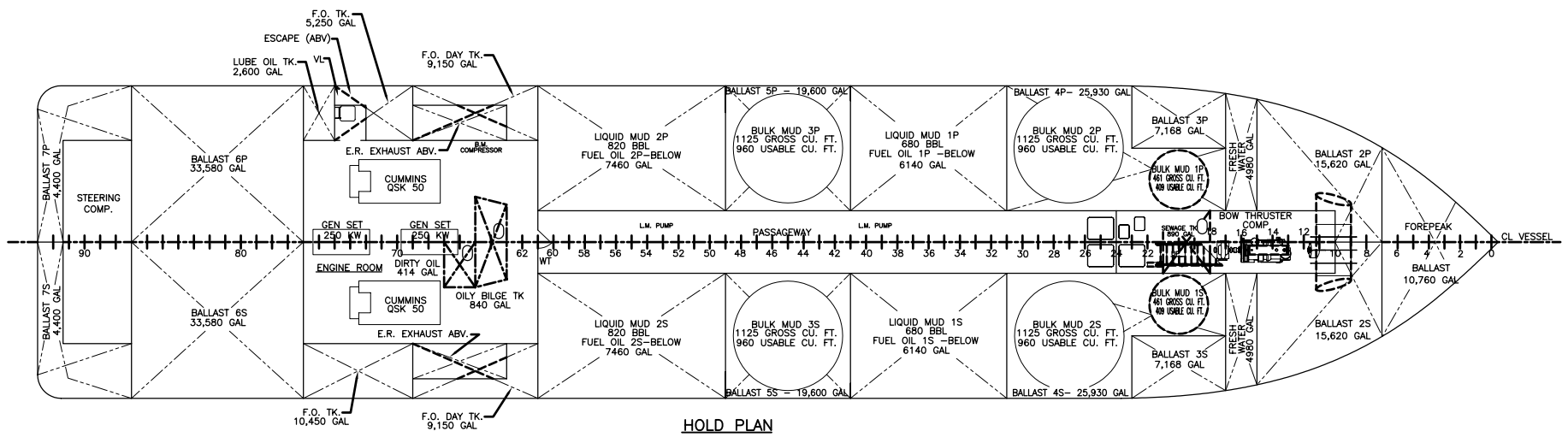

HOLD PLAN

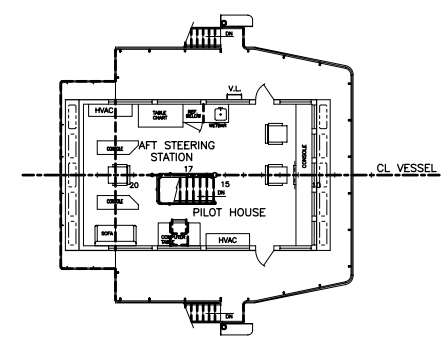

PILOTHOUSE ARRANGEMENT

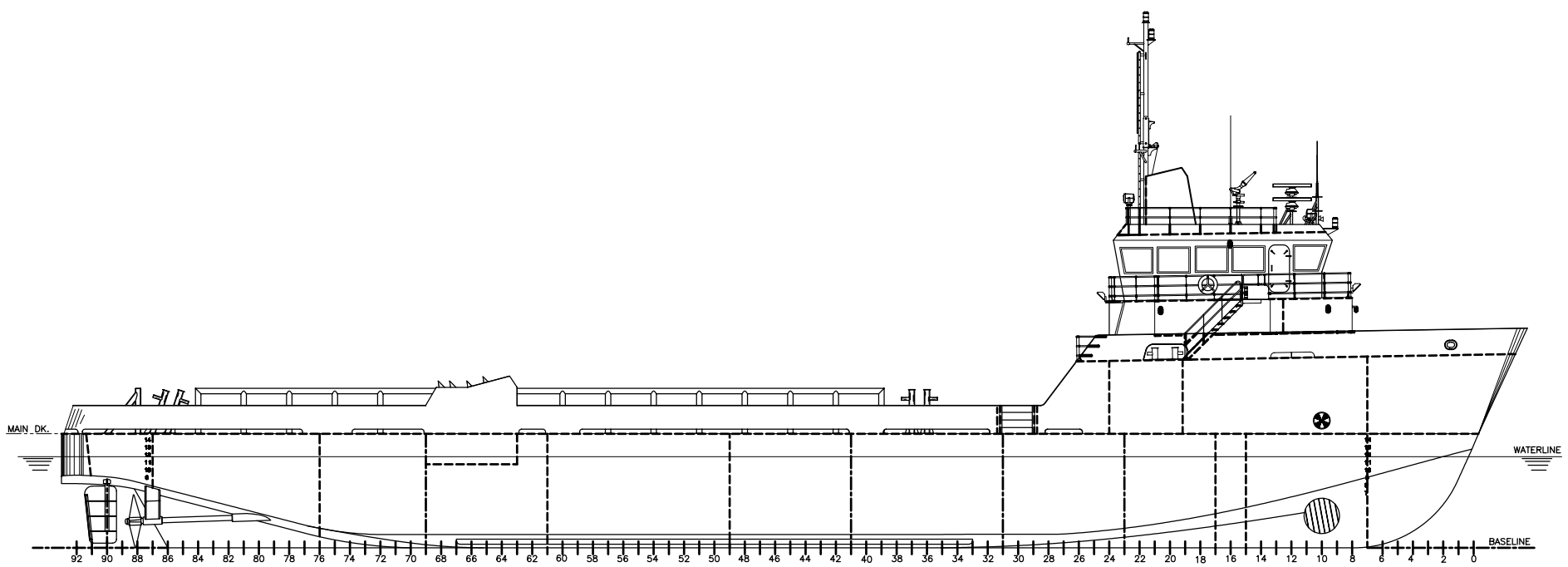

PROFILE

REVISIONS				
ZONE	REV	DESCRIPTION	DATE	APPROVED
		THIS DRAWING IS BASED ON THE ABS–APPROVED DWG FOR BOLLINGER HULL 501 (ABS VID No. YY165829, OFFICIAL No. 1185952. HULL 556–557 IS A SISTER TO HULL 501.		

REF NO	DRAWING TITLE	DRAWING NO.

REFERENCES

"THIS DRAWING CONTAINS PROPRIETARY AND CONFIDENTIAL INFORMATION OF BOLLINGER SHIPYARDS LOCKPORT, L.L.C., AND IS LOANED IN CONFIDENCE WITH THE UNDERSTANDING THAT IT WILL NOT BE REPRODUCED NOR USED IN ANY MANNER WHATSOEVER DETRIMENTAL TO THE BEST INTEREST OF BOLLINGER SHIPYARDS LOCKPORT, L.L.C., AND THAT IT SHALL BE RETURNED ON DEMAND."

DRAWN BY:	DATE:
CHKD. BY:	DATE:
APPD. BY: RJR	DATE: 10/8/07
CONTRACT NO:	

© 2008 BOLLINGER SHIPYARDS LOCKPORT, L.L.C.
P.O. BOX 250, LOCKPORT LA. 70374
PHONE: (985) 532–2554 FAX (985) 532–7295

SUPPLY VESSEL
193'–1" X 40'–0" X 15'–0"
PROFILE & GENERAL ARRANGEMENT

SIZE	HULL NO	DWG NO	REV
H	556–557	556–601–001	A

SCALE: 1/8"=1'–0" JOB NO: SHEET 1 OF 2

DWG NO 556–601–001 SH 1

REV STATUS	REV			
A	A			
2	1	SH		